# **SAVVY** Palletizing Solutions



99% OVERALL EQUIPMENT EFFECTIVENESS GUARANTEED

ANY TYPE AND SIZE OF CASE





# SAVVY PAL CONFIGURATION

HEIGHT OF THE PALLET :	☐ UP TO 6 <sup>ft</sup>	/ 75" l	□ UP TO 8 <sup>ft</sup> / 94"
PALLET DIMENSION:	40"x 48" □	OTHER	

	Dimensions	Weight	N°Layers	Pattern (optional)	Required capacity	Slip sheet on layers	Pallet type
CASE 1							□ REGULAR □ GMA □ CHEP
CASE 2							□ REGULAR □ GMA □ CHEP
CASE 3							□ REGULAR □ GMA □ CHEP
CASE 3							□ REGULAR □ GMA □ CHEP

# **TECHNICAL INFORMATION**

# SAVVY PAL

### **GENERAL CHARACTERISTICS**

Dimensions	24ft x 11ft
Free height	15ft - 16ft 177" - 197"
Entry height	Minimum 32" Maximum 48"
Pallet exit height	3,5" (with forklift) 19,7"

### **ELECTRICAL CHARACTERISTICS**

Electrical installation	480V/3PH/60Hz
Power consumption	9 - 11Kw
Air pressure	6 bar

## **PNEUMATIC CONSUMPTION**

Pneumatic rammer without suction	2,35ft^3/min
Pneumatic rammer with suction	3,83ft^3/min

### **ROBOT**

Model	FANUC R - 2000iC/125L		
Maximum load	Without slip sheet up to 35 kg	With slip sheet up to 30 kg	
Controlled axes	6		





# WHY SAVVY Palletizing Solutions?

# **EFFICIENT**

- Installation and start up in just3 days
  - Pattern in 3 minutes



# **VERSATILE**

- Any type and size of case
  - From 4x4x8in to
     24x16x16in













# **TOUGH**

- 99% OEE (Operating Equipment Efficiency)
- More than 50 installed SAVVY palletizers
- Safe and versatile gripper



### **DRAWINGS AVAILABLE IN 2D AND 3D**














# **OPTIONAL FEATURES**


#### STANDARD TABLE



**SLIP SHEET DISPENSER** 



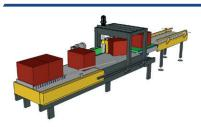
### **UP TO 20 CASES PER MINUTE**



MANUAL FORKLIFT



#### **UP TO 30 CASES PER MINUTE**



**PALLET DISPENSER** 





### **CUSTOMERS WHO ALREADY HAVE SAVVY PAL:**



































